SIEMENS

Data sheet 3RW30 46-1BB14

SIRIUS soft starter S3 80 A, 45 kW/400 V, 40 $^{\circ}$ C 200-480 V AC, 110-230 V AC/DC Screw terminals



General technical data				
Product brand name		SIRIUS		
Product feature				
 integrated bypass contact system 		Yes		
Thyristors		Yes		
Product function				
 Intrinsic device protection 		No		
 motor overload protection 		No		
 Evaluation of thermistor motor protection 		No		
External reset		No		
 Adjustable current limitation 		No		
• inside-delta circuit		No		
Product component Motor brake output		No		
Insulation voltage rated value	V	600		
Degree of pollution		3, acc. to IEC 60947-4-2		
Reference code acc. to DIN EN 61346-2		Q		
Reference code acc. to DIN 40719 extended according to IEC 204-2 acc. to IEC 750		G		

Power Electronics		
Product designation		Soft starter
Operating current		
• at 40 °C rated value	Α	80
• at 50 °C rated value	Α	73
• at 60 °C rated value	Α	66
Mechanical power output for three-phase motors		
● at 230 V		
— at standard circuit at 40 °C rated value	W	22 000
● at 400 V		
— at standard circuit at 40 °C rated value	W	45 000
Yielded mechanical performance [hp] for three-phase	hp	20
AC motor at 200/208 V at standard circuit at 50 °C		
rated value		
Operating frequency rated value	Hz	50 60
Relative negative tolerance of the operating frequency	%	-10
Relative positive tolerance of the operating frequency	%	10
Operating voltage at standard circuit rated value	V	200 480
Relative negative tolerance of the operating voltage at standard circuit	%	-15
Relative positive tolerance of the operating voltage at standard circuit	%	10
Minimum load [%]	%	10
Continuous operating current [% of le] at 40 °C	%	115
Power loss [W] at operating current at 40 °C during operation typical	W	12
Control circuit/ Control		
Type of voltage of the control supply voltage		AC/DC
Control supply voltage frequency 1 rated value	Hz	50
Control supply voltage frequency 2 rated value	Hz	60
Relative negative tolerance of the control supply voltage frequency	%	-10
Relative positive tolerance of the control supply voltage frequency	%	10
Control supply voltage 1 at AC at 50 Hz	V	110 230
Control supply voltage 1 at AC at 60 Hz	V	110 230
Relative negative tolerance of the control supply voltage at AC at 50 Hz	%	-15
Relative positive tolerance of the control supply voltage at AC at 50 Hz	%	10
Relative negative tolerance of the control supply voltage at AC at 60 Hz	%	-15

Relative positive tolerance of the control supply voltage at AC at 60 Hz	%	10
Control supply voltage 1 at DC	V	110 230
Relative negative tolerance of the control supply voltage at DC	%	-15
Relative positive tolerance of the control supply voltage at DC	%	10
Display version for fault signal		red

Mechanical data		
Size of engine control device		S3
Width	mm	70
Height	mm	170
Depth	mm	190
Mounting type		screw and snap-on mounting
Mounting position		With vertical mounting surface +/-10° rotatable, with vertical mounting surface +/- 10° tiltable to the front and back
Required spacing with side-by-side mounting		
• upwards	mm	60
• at the side	mm	30
• downwards	mm	40
Wire length maximum	m	300
Number of poles for main current circuit		3

Connections/ Terminals			
Type of electrical connection			
• for main current circuit		screw-type terminals	
 for auxiliary and control current circuit 		screw-type terminals	
Number of NC contacts for auxiliary contacts		0	
Number of NO contacts for auxiliary contacts		1	
Number of CO contacts for auxiliary contacts		0	
Type of connectable conductor cross-sections for main contacts for box terminal using the front clamping point			
• solid		2x (2.5 16 mm²)	
 finely stranded with core end processing 		2.5 35 mm²	
• stranded		4 70 mm²	
Type of connectable conductor cross-sections for main contacts for box terminal using the back clamping point			
• solid		2x (2.5 16 mm²)	
 finely stranded with core end processing 		2.5 50 mm²	
• stranded		10 70 mm²	

Type of connectable conductor cross-sections for	
main contacts for box terminal using both clamping	
points	
• solid	2x (2.5 16 mm²)
 finely stranded with core end processing 	2x (2.5 35 mm²)
• stranded	2x (10 50 mm²)
Type of connectable conductor cross-sections at	
AWG conductors for main contacts for box terminal	
 using the back clamping point 	10 2/0
 using the front clamping point 	10 2/0
 using both clamping points 	2x (10 1/0)
Type of connectable conductor cross-sections for	
DIN cable lug for main contacts	
finely stranded	2 x (10 50 mm²)
• stranded	2x (10 70 mm²)
Type of connectable conductor cross-sections for	
auxiliary contacts	
• solid	2x (0.5 2.5 mm²)
• finely stranded with core end processing	2x (0.5 1.5 mm²)
Type of connectable conductor cross-sections at	
AWG conductors	
• for main contacts	2x (7 1/0)
• for auxiliary contacts	2x (20 14)

Ambient conditions			
Installation altitude at height above sea level	m	5 000	
Environmental category			
 during transport acc. to IEC 60721 		2K2, 2C1, 2S1, 2M2 (max. fall height 0.3 m)	
• during storage acc. to IEC 60721		1K6 (only occasional condensation), 1C2 (no salt mist), 1S2 (sand must not get inside the devices), 1M4	
 during operation acc. to IEC 60721 		3K6 (no formation of ice, no condensation), 3C3 (no salt mist), 3S2 (sand must not get into the devices), 3M6	
Ambient temperature			
 during operation 	°C	-25 + 60	
during storage	°C	-40 + 80	
Derating temperature	°C	40	
Protection class IP		IP00	

Certificates/ approvals

General Product Approval EMC Declaration of Conformity













Declaration of Conformity	Test Certificates	S	other		Railway
Miscellaneous	Type Test Certificates/Test Report	Special Test Certificate	Miscellaneous	Confirmation	Vibration and Shock

UL/CSA ratings				
Yielded mechanical performance [hp] for three-phase				
AC motor				
● at 220/230 V				
 at standard circuit at 50 °C rated value 	hp	25		
● at 460/480 V				
— at standard circuit at 50 °C rated value	hp	50		
Contact rating of auxiliary contacts according to UL		B300 / R300		

Further information

Simulation Tool for Soft Starters (STS)

https://support.industry.siemens.com/cs/ww/en/view/101494917

Information- and Downloadcenter (Catalogs, Brochures,...)

www.siemens.com/sirius/catalogs

Industry Mall (Online ordering system)

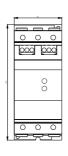
https://mall.industry.siemens.com/mall/en/en/Catalog/product?mlfb=3RW3046-1BB14

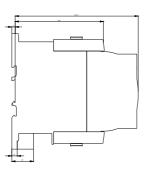
Cax online generator


http://support.automation.siemens.com/WW/CAXorder/default.aspx?lang=en&mlfb=3RW3046-1BB14

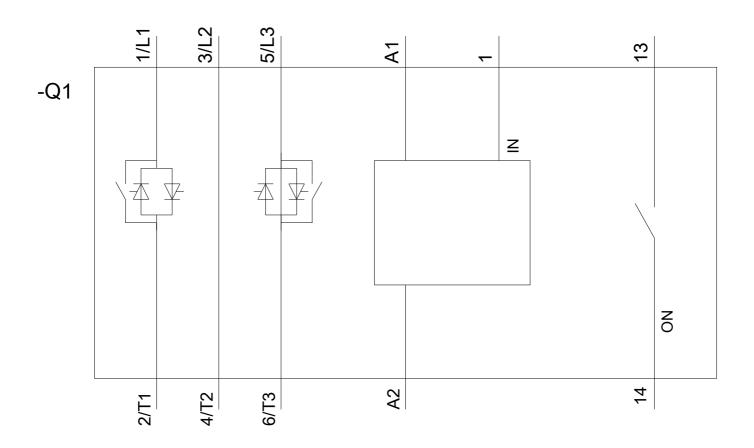
Service&Support (Manuals, Certificates, Characteristics, FAQs,...) https://support.industry.siemens.com/cs/ww/en/ps/3RW3046-1BB14

Image database (product images, 2D dimension drawings, 3D models, device circuit diagrams, EPLAN macros, ...) http://www.automation.siemens.com/bilddb/cax_de.aspx?mlfb=3RW3046-1BB14&lang=en









last modified: 09/25/2020